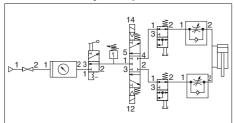
Series KE Residual Pressure Release Valve with One-touch Fitting

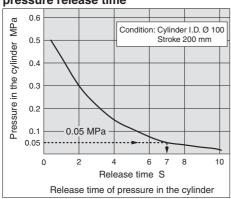
Residual pressure in the cylinder can be easily released with one push of the push button.


Example of circuit diagram (Residual exhaust of air cylinder)



- Easy operation with a push button.
- Piping parts are available in two types: with One-touch fittings and with Rc thread Applicable tubing diameter: Ø 6, Ø 8, Ø 10, Ø 12
- Connection thread Rc: 1/4, 3/8
- Residual pressure release time: Approx. 7 seconds (time required for the pressure to be 0.5 MPa to 0.05 MPa)

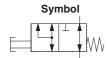
Example of air cylinder residual pressure release time







Multi-holder (Series TMA) for fixing the KE□ series

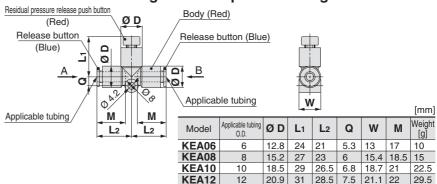


Specifications

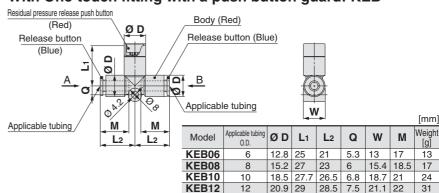
Model	Without a push button guard	KEA06	KEA08	KEA10	KEA12
	With a push button guard	KEB06	KEB08	KEB10	KEB12
	Rc thread with a push button guard	_	KEC-02	_	KEC-03
Applicable tubing O.D. or connection thread		Ø 6	Ø 8, Rc 1/4	Ø 10	Ø 12, Rc 3/8
Applicable tubing material		Nylon, Soft nylon, Polyurethane, FEP, PFA			
Fluid		Air			
Operating pressure range		0 to 1 MPa			
Ambient and fluid temperature		-5 to 60 °C (No freezing)			
Effective A B	e area Nylon	13.1 mm ²	26.1 mm ²	41.5 mm ²	58.3 mm ²
	B Polyurethane	13.1 mm ²	18.0 mm ²	29.5 mm ²	46.1 mm ²
Residual pressure release effective area		1.8 mm ²			
Colour	Body	Red			
	Push button				
	Release button (Tube connection part)	Blue			

Dimensions

With One-touch fitting without a push button guard: KEA



With One-touch fitting with a push button guard: KEB



Rc thread with a push button guard: KEC

